UNITED STATES SECURITIES AND EXCHANGE COMMISSION

Washington, D.C. 20549

Form 8-K

Current Report Pursuant to Section 13 or 15(d) of the Securities Act of 1934

Date of Report (Date of earliest event reported): October 31, 2018

Ocean Power Technologies, Inc.

(Exact name of registrant as specified in its charter)

001-33417

(Commission

Delaware (State or other jurisdiction

Emerging growth company []

22-2535818

(I.R.S. Employer

of incorporation)	File Number)	Identification No.)			
28 Engelhard Drive					
Monroe Township, New Jersey	•	08831			
(Address of principal executive offi	ces)	(Zip Code)			
	(609) 730-0400				
(F	egistrant's telephone number, including area code)				
Check the appropriate box below if the Form 8-following provisions (see General Instruction A.2. below	ž į	filing obligation of the registrant under any of th			
[] Written communications pursuant to Rule 425	under the Securities Act (17 CFR 230.425)				
[] Soliciting material pursuant to Rule 14a-12 ur	der the Exchange Act (17 CFR 240.14a-12)				
[] Pre-commencement communications pursuan	to Rule 14d-2(b) under the Exchange Act (17 CFF	R 240.14-2(b))			
[] Pre-commencement communications pursuan	to Rule 13e-4(c) under the Exchange Act (17 CRF	F 240.133-4(c))			
Indicate by check mark whether the registrant is an en Rule 12b-2 of the Securities Exchange Act of 1934 (17		of the Securities Act of 1933 (17 CFR §230.405) o			

If an emerging growth company, indicate by check mark if the registrant has elected not to use the extended transition period for complying with any new or

revised financial accounting standards provided pursuant to Section 13(a) of the Exchange Act. []

Item 7.01. Regulation FD Disclosure.

On October 31, 2018, Ocean Power Technologies, Inc. (the "Company") updated their investor presentation. A copy of the investor presentation is furnished as Exhibit 99.1 to this report and is also available on the Company's website at www.oceanpowertechnologies.com.

In accordance with General Instruction B.2 of Form 8-K, the information set forth in this Item 7.01 and in the attached Exhibit 99.1 shall be deemed to be "furnished" and shall not be deemed to be "filed" for purposes of Section 18 of the Securities Exchange Act of 1934, as amended.

Item 9.01 Financial Statements and Exhibits.

Exhibit Number	Description
*99.1	<u>Investor Presentation</u>
*Furnished herewith.	

SIGNATURE

Pursuant to the requirements of the Securities Exchange Act of 1934, the registrant has duly caused this report to be signed on its behalf by the undersigned hereunto duly authorized.

Date: October 31, 2018

OCEAN POWER TECHNOLOGIES, INC.

/s/ George H. Kirby III

George H. Kirby III

President and Chief Executive Officer





INVESTOR PRESENTATION

Forward Looking Statements

In addition to historical information, this presentation contains forward-looking statements that are within the safe harbor provisions of the Private Securities Litigation Reform Act of 1995. Forward-looking statements are identified by certain words or phrases such as "may", "will", "aim", "will likely result", "believe", "expect", "will continue", "anticipate", "estimate", "intendi", "plan", "contemplate", "seek to", "future", "objective", "goal", "project", "should", "will pursue" and similar expressions or variations of such expressions. These forward-looking statements are based on assumptions made by management regarding future circumstances over which the company may have little or no control and involve risks, uncertainties and other factors that may cause actual results to be materially different from any future results expressed or implied by such forward-looking statements. Some of these factors include, among others, the following: future financial performance; expected cash flow; ability to reduce costs and improve operational efficiencies; revenue growth and increased sales volume; success in key markets; competition; ability to enter into relationships with partners and other third parties; delivery and deployment of PowerBuoys™; increasing the power output of PowerBuoys™; hiring new key employees; expected costs of PowerBuoys™ product; and building customer relationships. Please refer to our most recent Forms 10-Q and 10-K and subsequent filings with the SEC for a further discussion of these risks and uncertainties. We disclaim any obligation or intent to update the forward-looking statements in order to reflect events or circumstances after the date of this presentation.



-







Ocean Power Technologies... Who We Are

"OPT is a manufacturer of distributed offshore power equipment. We provide reliable and economical power and communications for remote topside and subsea applications."

OPT Target Markets

Offshore Oil & Gas

Defense & Security

Science & Research

Telecommunications



Ocean Power Technologies... Quick Facts

NASDAQ: OPTT

Market Cap: < \$15M*

• TTM Revenue: >\$300K*

• Cash & Equivalents: \$8.4M*

Organization: Over 40 employees including deep engineering capabilities

 Intellectual Property: Proprietary technology with over 60 patents and several pending

• Headquarters: Monroe, New Jersey



* TTM and Cash as of July 31, 2018; market capitalization as of August 201

Ĭ.



Investment Thesis

- Fully commercial and growing
- Innovative products and services
- Strong intellectual property portfolio
- Large and diverse addressable markets:
 - Offshore O&G
 - Defense & Security
 - Science & Research
 - Telecommunications
- Experienced and disciplined management



2.0



2018 Highlights



- √ * Robust opportunity pipeline \$ millions proposals issued
- * Oil & gas customer PowerBuoy™ delivery
- * Multiple PowerBuoy™ builds to address demand
- ✓ Added key senior leadership business development and engineering
- ✓ New product developments and new technology patent awards and filings


ě







How Our Technology Works



- Floating system... standard anchorage down to 3,000 meters
- Submerged heave plate & spar...
 remain motionless in ocean waves
- Float rides ocean waves... driving an electric generator which charges on-board batteries
- Smart device... allows remote control and monitoring
- Up to 150 kW-h stored energy... for on-board or subsea payloads
- Data communications... topside and subsea



PowerBuoy™ Market Value Proposition

Cost Savings and Operational Flexibility

- Savings by eliminating vessels...
 "unmanned station" provides persistent power and communications
- Increased safety...by allowing remote operations from shore
- ☐ Faster operational decision-making...
 from real-time subsea data communication
- Sustainability... decreased operational carbon footprint
- ☐ Further savings and flexibility...
 by powering new subsea technologies



,



Customer Projects





- 1½ year lease
- 1 ½ year extend option
- Purchase option
- Early Nov. '18* deploy in Adriatic Sea



- 9 month lease w/ext. option
- Purchase option
- December '18* ship
- Early 2019* deploy in Central North Sea



- Chile feasibility study
- Nov.-Dec. '18* evaluation
- Potential deployment in Chilean waters

* Estimated Dates

-11







NVESTOR PRESENTATION

Applications

- Improved site safety and security
- Equipment monitoring and control
- Communications
- Subsea battery charging
- Subsea robots and drones
- Seismic mapping
- Reservoir
 management



Offshore Oil & Gas



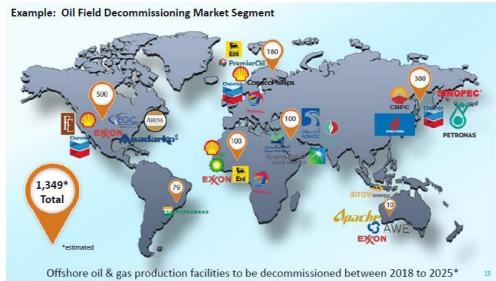
http.oilstates.com/offshore/subsea-pipeline-products

Key drivers

- Moving toward electrification and digitization
- >10,000 sites require power
- Deep/ultra-deep waters means farther offshore
- New technology investment
- Oil field decommissioning



Offshore Oil & Gas - Example




NVESTOR PRESENTATION

Applications

- Early warning systems and remote surveillance
- Remote networks and communications
- Subsea charging stations for AUV
- Remote radar and sonar stations
- Electro-optical and infrared sensors



Defense & Security




Key drivers

- Surface threat detection
- Subsea / submarine / AUV threat detection
- Disputed territories
- Remote communication gaps and complexity
- Operational flexibility

- 10

A source: Global Border and Maritime Security Market Executive Summary, Frost & Sullivan, February 2014



Defense & Security - Strategy



NVESTOR PRESENTATION

Applications

- · Climate change
- Weather forecasting
- Ocean currents, waves, chemistry, and seismometry
- Fish and mammal migration
- Environmental and biological monitoring



Science & Research



Source: National Data Buoy Center website

Key drivers

- Life-cycle cost
- Power availability and persistence
- Real-time environmental intelligence
- Increasing big-data requirements

NVESTOR PRESENTATION

Applications

- Military/civilian remote Wi-Fi and cellular comms
- Range extension and data relay stations
- 4G offshore base stations
- Quick-deploy search and rescue
- Migrant offshore aid station



Communications



Credit: Tampnet Website

Key drivers

- Disaster recovery
- Increasing big-data requirements
- Deep water operations
- Bandwidth constrained satellite comms





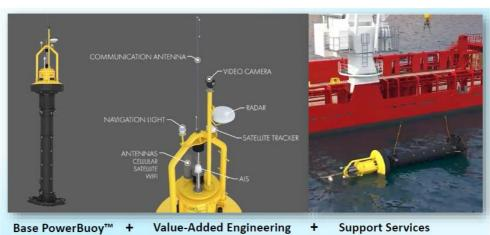
"Skate to where the puck's going to be, not where it's been." – Wayne Gretzsky

Commercialization Strategy





Transaction Economics



- Base PowerBuoy™ • Sale or Lease
- Packaged Options
 - Customization
 - Integration Services
- **Support Services**
- Marine Services
- Remote Monitoring
- Extended Service Agreements 22



Products and Services

Fully Commercial Today PB3 Support

PowerBuoy™

- Long Deployments
- Persistence
- Permanency
- Low Maintenance
- Renewable

Services

- Customization
- Packaged Options
- Engineering/Design • Innovation/Testing
- Marine Services

Under Development



*Anchorless PowerBuoy™

- Advanced Design
- Self Propelled
- Quick Deploy
- Defense Focus

New Product Considerations

- Short Deployments
- High Energy Storage
- Fast Deploy & Retrieve
- Quick Deploy
 System
- Low Maintenance
- Modular / Scalable
- Complimentary / Adjacent Products



Management Team – Experienced and Disciplined

Executive	Title	Selected Experience
George H. Kirby	Chief Executive Officer	SAIC amsc
Matthew T. Shafer	Chief Financial Officer	ARTHURANDERSEN Catalent.
Christopher A. Phebus	V.P. of Engineering	GE Energy GE O&G GE Aviation GE Aviation GE Aviation Fratt & Whitney Author Technologies Company
Matthew J. May	V.P. of Global Business Development	tampnet NextOp
	Sophisticated and engaged be Energized and talented o	







Financial Profile

Selected Financial Information		Capital Structure	
Balance Sheet (unaudited)	7/31/18	Total shares outstanding (1)	18,368,286
Cash, equivalents, restricted cash	\$8,362	% owned by directors & officers (2)	>1.7%
Total current assets	8,923	Warrants outstanding	324,452
Property & equipment, net	706	Options outstanding	359,954
Total current liabilities	2,559		
Other financial information			
Monthly cash burn	~900 (3)		



Dollars in thousands, except per share data; capital structure as of 7/31/18 unless otherwise noted
(1) Excludes warrants and options outstanding
(2) As of F1/9 proxy
(3) Excludes variable and non-recurring costs



Investment Thesis

- Fully commercial and growing
- Innovative products and services
- Strong intellectual property portfolio
- Large and diverse addressable markets:
 - Offshore Oil & Gas
 - Defense & Security
 - Science & Research
 - > Telecommunications
- Experienced and disciplined management



NVESTOR PRESENTATION NOVEMBER | 2018



Contacts

Matthew Shafer

Chief Financial Officer & Treasurer mshafer@oceanpowertech.com (609) 730-0400 ext. 224

Porter, LeVay & Rose


Michael Porter, President ocean@plrinvest.com

(212) 564-4700

28

OPT OCEAN POWER TECHNOLOGIES









Market Supporting Information and Sources

Total Addressable Market

The National Oceanographic and Atmospheric Administration ("NOAA") 2016 Ocean Enterprise Report

Oil & Ga

Source: U.S. Bureau of Safety and Environmental Enforcement Greater than 10,000 sites are currently in operation or ready for decommissioning.

Ocean Observing

The National Oceanographic and Atmospheric Administration ("NOAA") 2016 Ocean Enterprise Report Estimated total addressable market is \$2B for 5 fiscal years beginning 2017. The market was refined for insitu vs remote systems and also for the different types of insitu systems such as fixed vs mobile; this was based on data from 2 publicly available reports.

Defense & Security

Global Border and Maritime Security Market Executive Summary, Frost and Sullivan report, February 2014
Estimated total addressable market is \$3.5B based on whether applications are coastal, remote, or aerial systems.

Communications

2015 Frost & Sullivan Oil & Gas Satellite Communications market report The estimated total addressable market is \$0.5B for 5 fiscal years beginning 2017.



3.



Decommissioning Sources

